

#### WHAT IS KALTURA?



Kaltura Community Edition is a free, open-source, onpremise video platform. It enables video management, publishing, syndication, and developing a variety of onlin workflows for video. Kaltura On Prem CE includes enterpri level administration, monitoring tools, and video analytic

You can also check out Kaltura's hosted edition by registering for a free trial account.

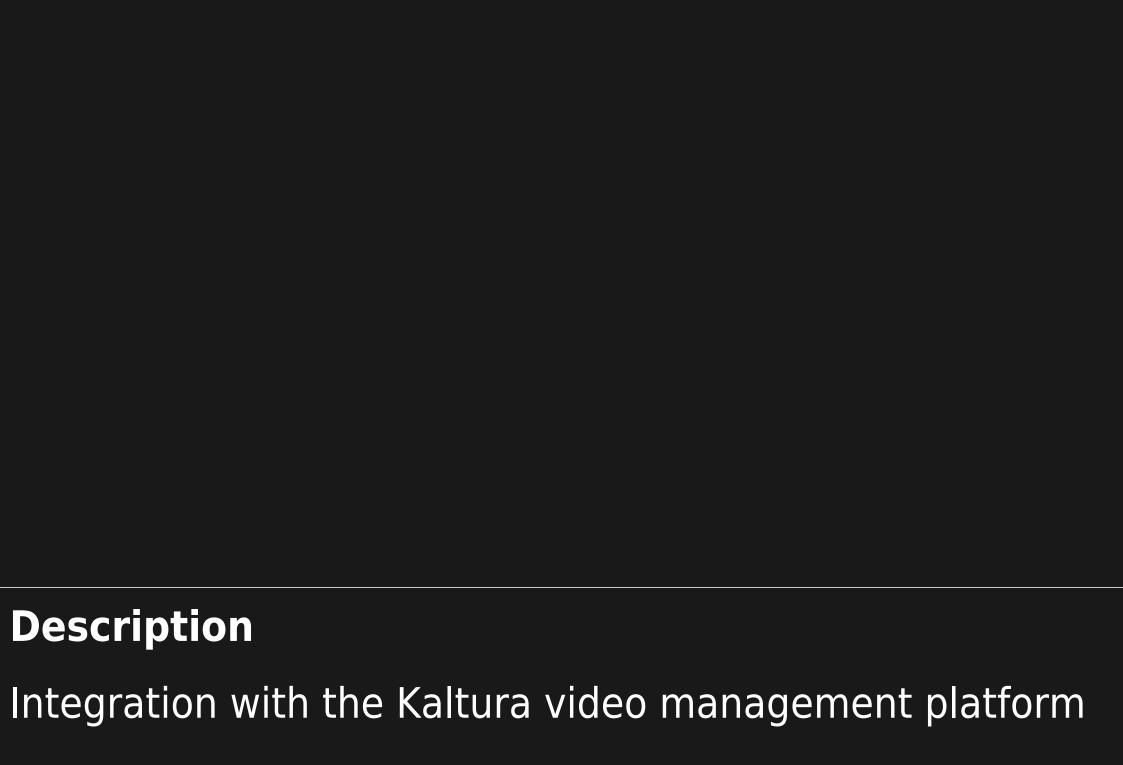
Iltura integrates with several applications, including Tiki. (Tiki is tested with both Kaltura CE and Kaltura hosted services.) The Tiki-Kaltu integration was started in Tiki4 as a "Google Summer of Code" project, and has since evolved.



Caltura listmedia Screenshot

#### **Option**

Kaltura video management



Disabled

Plugin Kaltura Video

Kaltura Video

Kaltura service URL

Partner ID

Admin secret

User secret

Display a video created through the Kaltura feature

Display a series of attached Kaltura videos.

for example, https://www.kaltura.com/

Kaltura Partner ID

Kaltura partner-setting admin secret.

Kaltura partner-setting user secret.

Enabled

Disabled

https://www.kaltura.com/

None

None

Kaltura video player ID

Kaltura video player ID (in entry edit mode)

Kaltura Dynamic Player (KDP) user interface configuration ID

**⋮** Playlist Horizontal | New Player Test | With Selection of Thumbnail | Horizontal player w/multiple playlists | Player with no share button | Player with custom watermark

Kaltura Dynamic Player (KDP) user interface configuration ID for use when editing. You can use a player which also has an option to select a frame as video thumbnail

**Ξ** Playlist Horizontal | New Player Test | With Selection of Thumbnail | Horizontal player w/multiple playlists | Player with no share button | Player with custom watermark

None

Show remixes from old versions of Kaltura

Show remixes from old versions of Kaltura (remixing is no longer supported)

Disabled

Unable to load the jQuery Sortable Tables feature.

### Option

Kaltura video management

Plugin Kaltura Video

Kaltura Video

Kaltura service URL

Partner ID

Admin secret

Integration with the Kaltura video management platform

Display a video created through the Kaltura feature

Display a series of attached Kaltura videos.

for example, https://www.kaltura.com/

Kaltura Partner ID

Kaltura partner-setting admin secret.

Disabled

Enabled

Disabled

https://www.kaltura.com/

None

User secret

Kaltura video player ID

Kaltura partner-setting user secret.

Kaltura Dynamic Player (KDP) user interface configuration ID

**:**≡ Playlist Horizontal | New Player Test | With Selection of Thumbnail | Horizontal player w/multiple playlists | Player with no share button | Player with custom watermark

None

Kaltura video player ID (in entry edit mode)

Show remixes from old versions of Kaltura

Kaltura Dynamic Player (KDP) user interface configuration ID for use when editing. You can use a player which also has an option to select a frame as video thumbnail

Show remained from old versions of Kaltura (remixing is no

Show remixes from old versions of Kaltura (remixing is no longer supported)

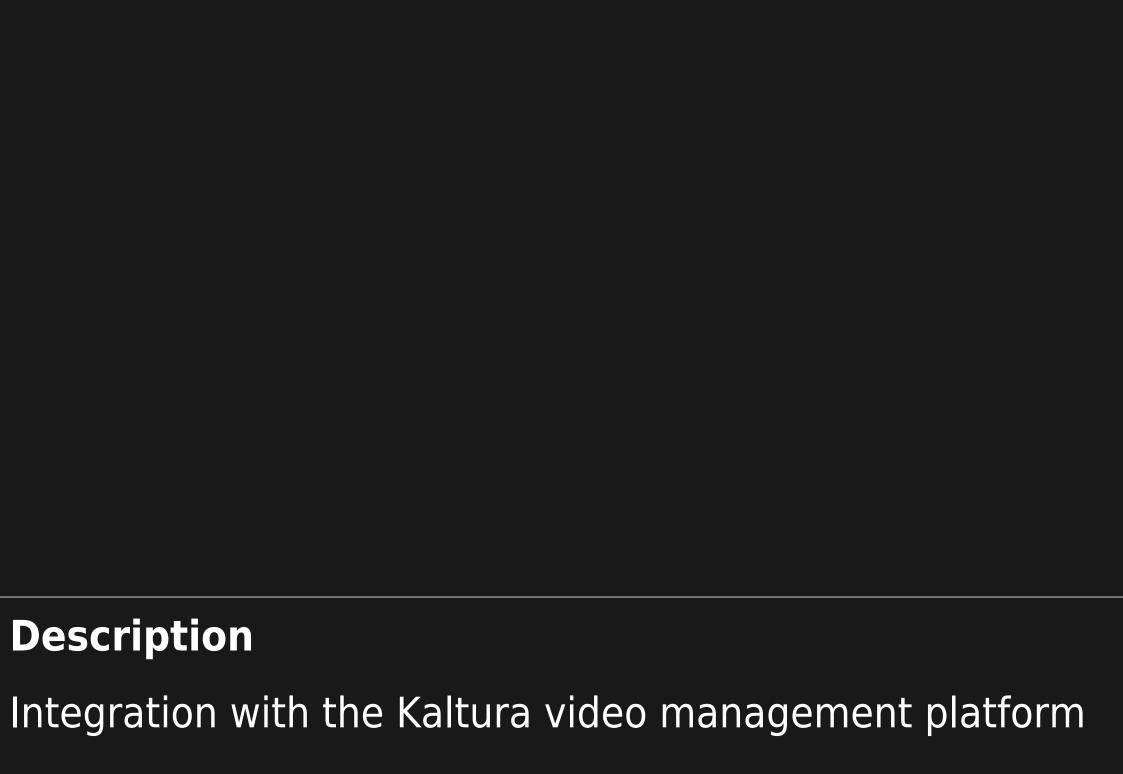
None

Disabled

Unable to load the jQuery Sortable Tables feature.

### **Option**

Kaltura video management



Disabled

Plugin Kaltura Video

Kaltura Video

Kaltura service URL

Partner ID

Admin secret

User secret

Display a video created through the Kaltura feature

Display a series of attached Kaltura videos.

for example, https://www.kaltura.com/

Kaltura Partner ID

Kaltura partner-setting admin secret.

Kaltura partner-setting user secret.

Enabled

Disabled

https://www.kaltura.com/

None

None

Kaltura video player ID

Kaltura video player ID (in entry edit mode)

Kaltura Dynamic Player (KDP) user interface configuration ID

**∷** Playlist Horizontal | New Player Test | With Selection of Thumbnail | Horizontal player w/multiple playlists | Player with no share button | Player with custom watermark

Kaltura Dynamic Player (KDP) user interface configuration ID for use when editing. You can use a player which also has an option to select a frame as video thumbnail

**Ξ** Playlist Horizontal | New Player Test | With Selection of Thumbnail | Horizontal player w/multiple playlists | Player with no share button | Player with custom watermark

None

KCW UI configuration ID

Show remixes from old versions of Kaltura

Kaltura Configuration Wizard (KCW) user interface configuration ID

Show remixes from old versions of Kaltura (remixing is no longer supported)

None

Disabled

Unable to load the jQuery Sortable Tables feature.

#### **Option**

Kaltura video management

Plugin Kaltura Video

Kaltura Video

Kaltura service URL

Integration with the Kaltura video management platform
Display a video created through the Kaltura feature
Display a series of attached Kaltura videos.

for example, https://www.kaltura.com/

Disabled

Enabled

Disabled

https://www.kaltura.com/

Partner ID

Admin secret

User secret

Kaltura video player ID

Kaltura video player ID (in entry edit mode)

KCW UI configuration ID

- Kaltura Partner ID
- Kaltura partner-setting admin secret.
- Kaltura partner-setting user secret.
- Kaltura Dynamic Player (KDP) user interface configuration ID
- Kaltura Dynamic Player (KDP) user interface configuration ID for use when editing. You can use a player which also has an option to select a frame as video thumbnail
- Kaltura Configuration Wizard (KCW) user interface configuration ID

None

None

None

None

None

# **Option**

Show remixes from old versions of Kaltura

## **Description**

Show remixes from old versions of Kaltura (remixing is no longer supported)

## **Default**

Disabled

Unable to load the jQuery Sortable Tables feature.

## Option

Kaltura video management

Plugin Kaltura Video

Kaltura Video

Kaltura service URL

Partner ID

Admin secret

## **Description**

Integration with the Kaltura video management platform

Display a video created through the Kaltura feature

Display a series of attached Kaltura videos.

for example, https://www.kaltura.com/

Kaltura Partner ID

Kaltura partner-setting admin secret.

## **Default**

Disabled

Enabled

Disabled

https://www.kaltura.com/

None

None

## **Option**

User secret

Kaltura video player ID

Kaltura video player ID (in entry edit mode)

KCW UI configuration ID

Show remixes from old versions of Kaltura

## **Description**

- Kaltura partner-setting user secret.
- Kaltura Dynamic Player (KDP) user interface configuration ID
- Kaltura Dynamic Player (KDP) user interface configuration ID for use when editing. You can use a player which also has an option to select a frame as video thumbnail
- Kaltura Configuration Wizard (KCW) user interface configuration ID
- Show remixes from old versions of Kaltura (remixing is no longer supported)

## **Default**

None

None

None

None

Disabled

## WHY DOES TIKI OFFER A BUILT-IN INTEGRATION?

- To enable a wiki approach to video within the Tiki framework
  - The Tiki-Kaltura integration is built in to Tiki (as opposed to using a fragile third-party plugin).
- Works with a Kaltura.com account or with the Community Edition (CE).
  - The Kaltura admin page in Tiki will need to be configured with the basic connection information

### WHY USE KALTURA INSTEAD OF...?

- ...A free hosting site like Vimeo or YouTube?
  - Private videos, selling access via Tiki group subscriptions / shopping cart
  - No ads
  - Have own stats
  - Seamless integration in Tiki (Single Sign On, permissions, look & feel, etc.)
  - Open Source
    - You are in control of your data
    - You can self-host (and have your own domain name) or get a subscription from Kaltura.com
  - Will Vimeo be around forever? You can make your own Vimeo-like service
- ... just files in the Tiki File Gallery?
  - If you have desktop tools, and can generate a reasonably-sized file, you can also use the Tiki File Gallery. However, Kaltura converts any media file type to many formats and streams according to the the context of the person visiting the site (low vs high bandwidth, mobile, etc)

### **NEW IN TIKI10**

There has been a huge revamp/simplification of the Tiki-Kaltura integration, such as:

- Updates from the latest Kaltura code: http://www.kaltura.com/api\_v3/testme/client-libs.php
- Can select a player for view mode OR for edit mode
  - This is useful when creating a thumbnail for a video
    - (This can already be done directly through the Kaltura Management Console -> pick player ->
       Edit -> Features ->UGC & User Interaction -> Capture Thumbnail
- Admin panel now detects all available players
- Kaltura has phased out the remix feature (see Popcorn Maker)
- A new XML file to configure the Kaltura Configuration Wizard (KCW) interface. (By default, we removed lesser used options.)
- And many more...

### **NEW IN TIKI11**

Kaltura tracker field to attach media to tracker items

## **GETTING STARTED: TIKI-KALTURA INTEGRATION**

- Kaltura Contribution Wizard (KCW) to upload media (audio, video, image) under a user
- A gallery list of all the media (videos, images, or audio) of a user

- Wiki plugin to include a Kaltura video on a wiki page -> PluginKaltura
- Tracker field to include a Kaltura video on a tracker item -> Kaltura Tracker Field
- View and edit any information about a user's Kaltura entry
- Fine-grained permissions to use Tiki groups
  - Can upload video on Kaltura server (tiki p upload videos)
  - Can view Kaltura entry (tiki\_p\_view\_videos)
  - Can list kaltura entries (tiki p list videos)
  - Can edit information of kaltura entry (tiki\_p\_edit\_videos)
  - Can delete kaltura entry (tiki p delete videos)
  - Can download kaltura entry (tiki\_p\_download\_videos)
  - Can admin kaltura feature (tiki\_p\_admin\_kaltura)

### ow to enable and configure Kaltura:

- On the Tiki Admin panel (tiki-admin.php), click on the Video icon ( 🗥)
- Then under "Activate the feature", put a checkmark in the **Kaltura video management** checkbox.
- Click the **Apply** button.
- (Procedure is slightly different for older Tiki versions.)

he XML configuration files can be created and stored on the Kaltura server through the Kaltura API Test Console. The stored XML

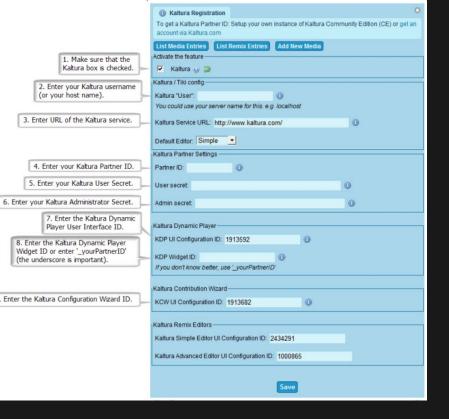
onfiguration is identified by an ID. The ID of the desired configuration should be set for KSE UI Configuration ID and KAE UI onfiguration ID and KAE UI onfiguration ID in the Admin Configuration in Tiki. (By default it is 36300 (KSE) and 1000865 (KAE)). Kaltura can be contacted for urther customization / info.

## ow to set up the integration between Kaltura and Tiki:

- From the Tiki Admin panel, click on Admin Home
  - Then click on the Video icon A
  - Make sure that the Kaltura (Registration) tab is selected

### ow to obtain the values needed for the Kaltura Registration window:

- Login to the Kaltura Management Console (KMS)
- Click on the Settings tab, then click on Integration Settings to view the Account Info



### ow to embed a video in a Tiki page:

• Use the Kaltura plugin. It generates the following syntax:

Media ID is required to display the video

**Note:** An ID number is required. The ID number refers to the Kaltura video entry that is to be displayed in the wiki page.

### altura has very specific terminology...

#### ntry:

n entry is a media entity on the Kaltura servers. It can be an image, audio, video, or a rough-cut wrapped with vast information uch as dates, titles, tags, ratings etc.

#### lavors:

lavors refer to the transcoding settings (ie. the format that the source video is converted to: HD .flv, iPad mp4, etc...)

#### altura Contributor Wizard:

altura Contributor Wizard, Kaltura widget for content ingestion; a flash wizard that provides easy to use, friendly, and customizable ser interface for uploading and importing media and content. The CW can be configured using an xml configuration file. The CW onfiguration file defines different customization aspects:

- List of media providers (e.g. file upload, webcam, import from different sources) is available to the user
- Graphical skinning and locale of the different parts of the wizard
- Parameters defining the behavior of the wizard such as the default media provider

#### altura Dynamic Player:

altura Dynamic Player, a highly flexible movie player. In order to embed a KDP on a web page, a developer should first create a idget, or use one of the available widgets which describes the settings of the required player. Every Kaltura partner is provided ith a default widget identified by \_{PartnerId} (For example, \_201). The KDP can be configured using an xml configuration file.The onfiguration file defines the graphic layout and functionality of the different parts of the player. It can be created and stored on altura's server via Kaltura's API Test Console, OR through a UI wizard in the Kaltura Management Console. The ID of the desired onfiguration should be set as KDP UI Configuration ID in the Kaltura Admin Configuration within Tiki. The default is 48411.

• The configuration ID for the Kaltura Contributor Wizard (KCW) is used to add more media.

#### altura Partner:

person or an organization with a Kaltura account. Commonly, it is possible to become a Kaltura Partner either by manually signing p, or by registering to Kaltura during the installation process of a Kaltura application. The Kaltura Partner ID is a numeric identifier niquely identifying one Kaltura Partner within the Kaltura database. Upon registration of a Kaltura Partner account, you will receive n email from Kaltura with the following information:

Partner ID: This is your Partner ID in the Kaltura Admin Configuration in Tiki.

#### altura Session:

altura servers authenticate calls using a KS (Kaltura session). A Kaltura session is generated using the start session API call. Each S includes a partner, sub partner, user ID, API secret, and optional privileges. The KS is used to call additional API calls, and to llow the client side (Flex) components to send authenticated calls to Kaltura servers. The user ID passed in all of the Kaltura API alls is the user ID on your system (e.g. a numeric ID, screen name, email). Whenever a call is made, Kaltura's system will implicitly reate a record for the user on its servers.

#### **IConf**:

ML configuration file for various Kaltura components (KDP, KSE, KCW)

#### ser (Partner User):

epresentation of a partner's user in Kaltura's database.

#### /idget:

widget represents a KDP (Kaltura Dynamic Player) which is either bound to a specific media clip (in the case of media embedded an external site) or a KDP that can show a gallery of media clips which can be selected via flashvars and javascript calls.

### Aliases

Video Editing | Collaborative Video Editing | Wiki Video Editing | Video | Kaltura Video