

Tracker Inline edit


There is a new feature since [Tiki11](#) in Trackers to allow Inline editing of items (using `ajax_inline_edit`), from the list of displayed items.

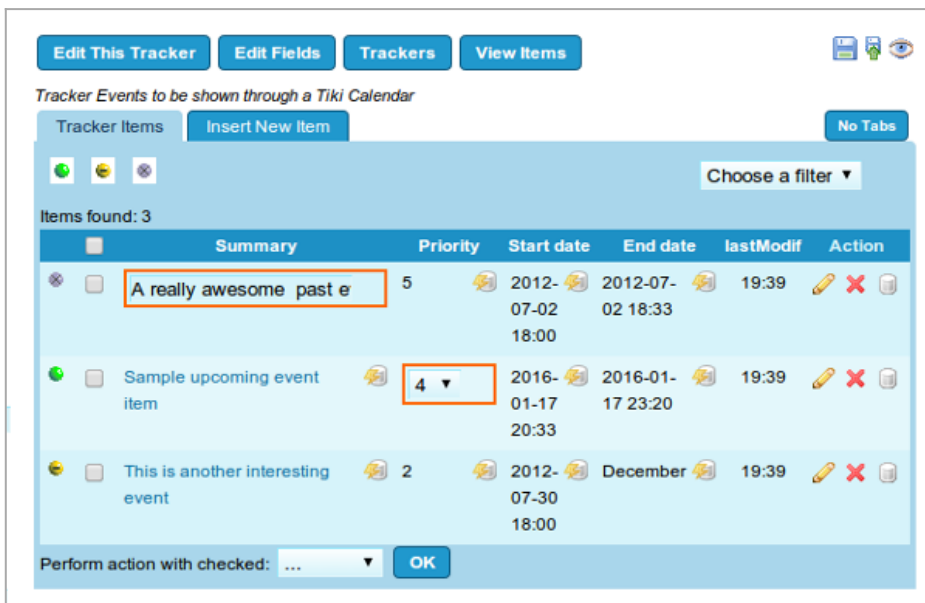
You can enable it at **Admin home > Trackers > Configuration (tab) > Inline editing > Tracker list inline editing**

Once enabled, you can

- edit items from the tracker items list (using the tracker feature itself)
- use some new params in [PluginTrackerList](#) and [PluginTrackerFilter](#), to allow some displayed fields to be editable.

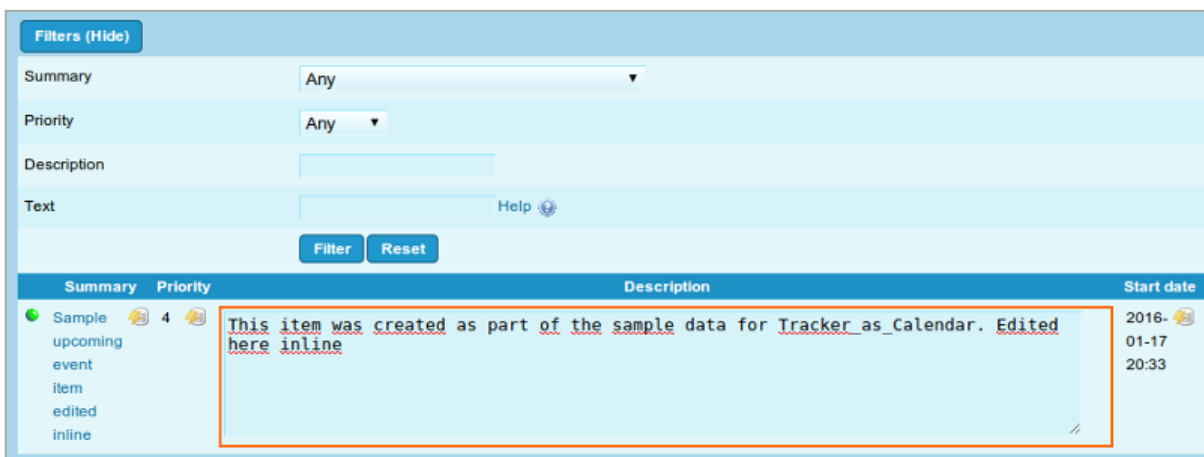
Param "**editable**", with the list of fields to be editable, or the whole list of displayed items, with param "**editableall=y**"

You will see this icon  next to each value that can be edited inline.



Click to expand

A similar behavior happens with the results from [PluginTrackerList](#) or [PluginTrackerFilter](#) :



Click to expand

See [PluginTrackerList](#) or [PluginTrackerFilter](#) for more information.

See also [PluginList with editable filters](#)

Alias names for this page:

[Inline Edit](#) | [InlineEdit](#) | [TrackerInlineEdit](#)